

OPEN DECK

3 -CAR PARKING

PIN 010-305-0040

28'-0"

2 SITE PLAN
SCALE: 3/32" = 1'-0"

OPEN DECK

3 -CAR PARKING

PIN 010-305-0040

-

BIO ROLL





Construction Services & Inspections

Reviewed For Code Compliance

MSRC 2020

Brent Tonner 06/18/2021

REVIEWED

SEE
PLAN REVIEW
COMMENT SHEET

GENERAL NOTES:

ALL WORK TO BE DONE IN ACCORDANCE WITH LOCAL BUILDING CODES

ALL REQUIRED BUILDING PERMITS TO BE OBTAINED

A LICENSED GENERAL CONTRACTOR IS RESPONSIBLE FOR HAVING

ALL PROJECT ENGINEERING DONE FOR THIS HOME

A LICENSED GENERAL CONTRACTOR IS TO VERIEY ALL EX

A LICENSED GENERAL CONTRACTOR IS TO VERIFY ALL EXISTING SITE CONDITIONS PRIOR TO START OF CONSTRUCTION

A LICENSED GENERAL CONTRACTOR IS TO VERIFY ALL PLAN DIMENSIONS AND MEASUREMENTS PRIOR TO START OF PROJECT, AND BEFORE ORDERING ANY SUPPLIES

STOCKE CONSTRUCTION WILL NOT BE HELD RESPONSIBLE FOR ANY WINDOW OR DOOR ROUGH OPENINGS, CONTRACTOR OR HOMEOWNER MUST VERIFY

ALL ROUGH OPENINGS, CONTRACTOR OR HOMEOWNER MUST VERIFY

ALL ROUGH OPENINGS WITH TYPE OF WINDOWS AND DOORS BEFORE CONSTRUCTION

BEGINS

STOCKE CONSTRUCTION IS NOT RESPONSIBLE FOR ANY DISCREPANCIES THAT RESULT IN ERROR OR OMISSION FROM THESE PLANS

TOCKE CONSTRUCTION REQUIESTS THAT ANY DISCREDANCE

STOCKE CONSTRUCTION REQUESTS THAT ANY DISCREPANCIES OR OMISSIONS FOUND ON THESE DRAWINGS BEFORE, CONSTRUCTION BEGINS BE REPORTED TO STOCKE CONSTRUCTION IMMEDIATELY FOR REVISIONS

PLANS HAVE BEEN REVIEWED AND APPROVED BY THE HOMEOWNERS OR CONTRACTOR.

HOMEOWNER(S) OR CONTRACTOR ARE AWARE THAT STOCKE CONSTRUCTION HAS DONE THEIR

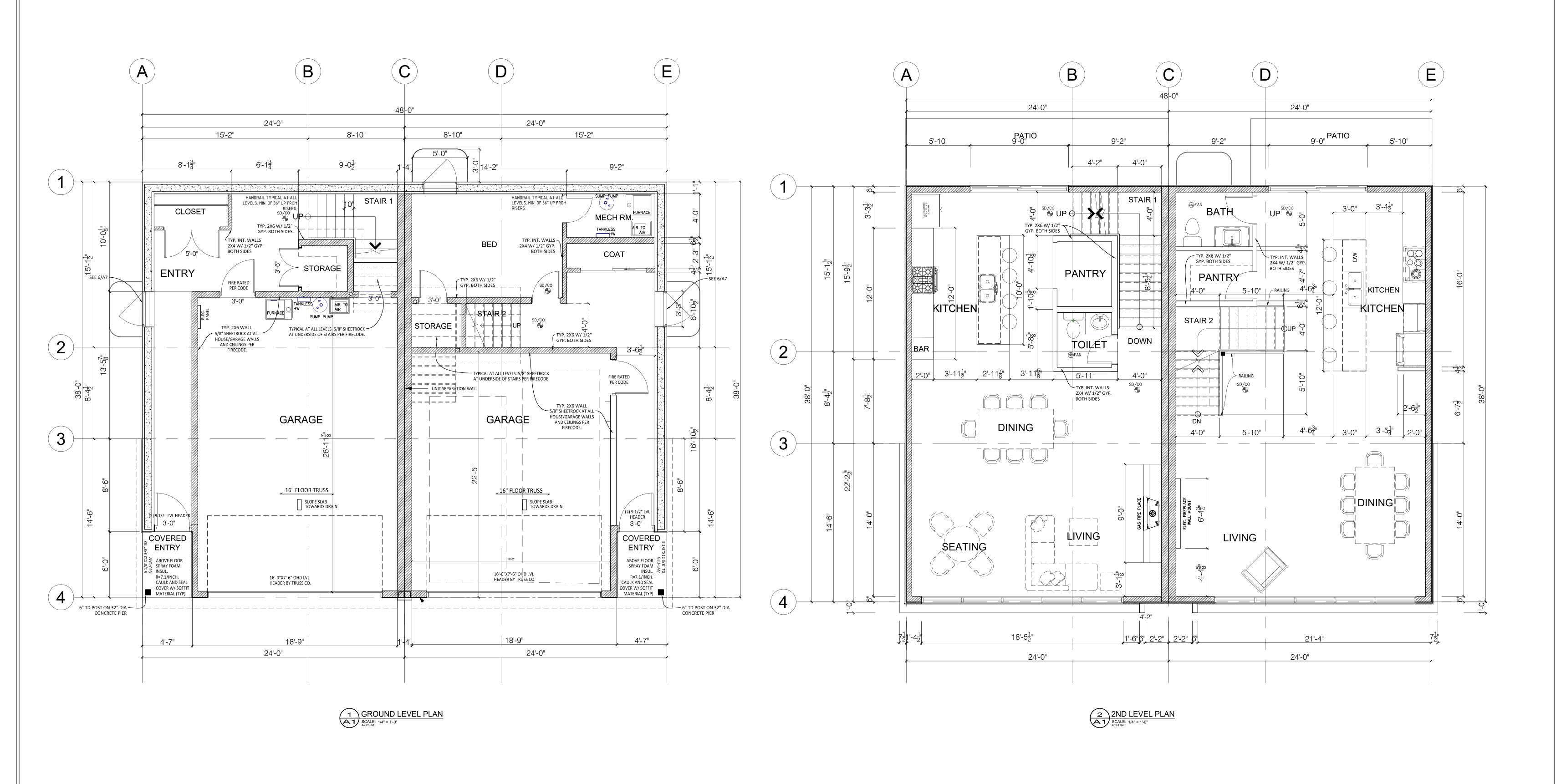
BEST TO FURNISH COMPLETE AND ACCURATE PLANS.

BY SIGNING BELOW THE HOMEOWNER(S) OR CONTRACTOR RELEASES DESIGNER FROM ANY LIABILITY THAT MAY RESULT IN ERROR OR OMISSION ON SAID PLANS.

TABLE OF CONTENTS				
SHEET	CONTENTS			
A-0	KEY PLAN, SITE PLAN AND PERSPECTIVE			
A-1	GROUND FLOOR PLAN AND SECOND FLOOR PLAN			
A-2	THIRD FLOOR PLAN AND ROOF DECK PLAN			
A-3	FRONT ELEVATION AND REAR ELEVATION			
A-4	LEFT ELEVATION AND RIGHT ELEVATION			
A-5	ROOF PLAN AND FOUNDATION PLAN			
A-6	TYPICAL WALL AT FRONT, TYPICAL WALL AT REAR, DECK DETAIL, PARTY WALL DETAIL AND STAIR DETAILS			



	Project PROPOSED 3-STOREY DUPLEX	Drawing title KEY PLAN, SITE PLAN AND PERSPECTIVE		
	Client	Scale	AS NOTED	Drawing No.
)	TED STOCKE	Print Date	Jun. 15, 2021	Brawing 140.
		Drawn by		^
		Checked by	TS	AU
N	Units 3705 (LEFT SIDE) & 3707 (RIGHT SIDE) LOT 3&4, BLK 1, LONDON EAST, LONDON ROAD, DULUTH MN 55804 PIN: 010-3075-00030 & 40	REVISION:		



REVIEWED
SEE
PLAN REVIEW
COMMENT SHEET

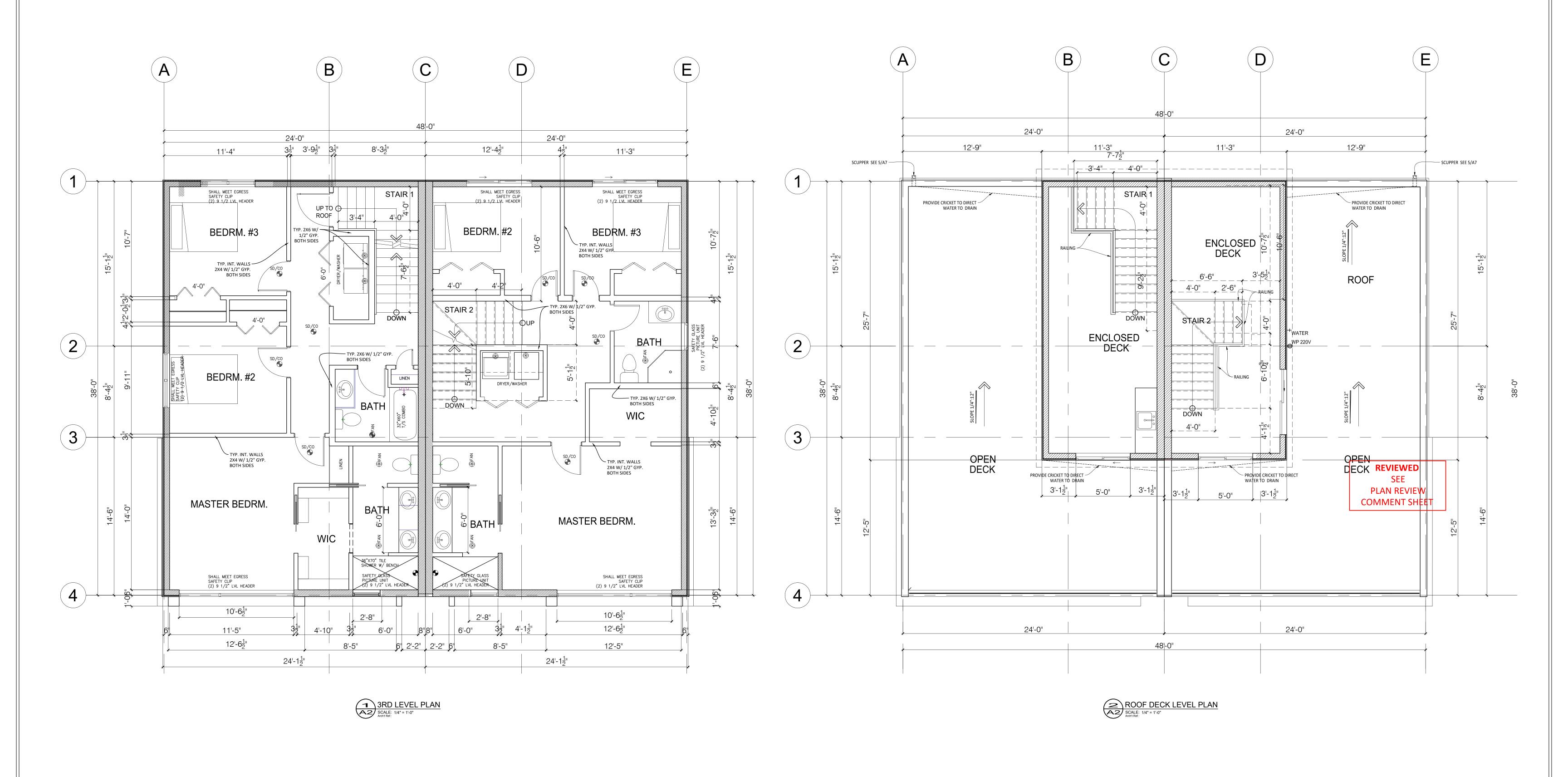
DIMENSIONS ARE TO OUTSIDE OF 2X6 WALL OR ICF FORM. ADJUST FOR WALL SHEATHING.

WINDOW RO'S TO BE PROVIDED BY WINDOW MANUF. WINDOWS SIZES LISTED ARE GENERAL SIZES. U FACTOR IS 0.3 CAULK AND SEAL ALL DOORS/WINDOWS AS PER CODE

'________



Project	Drawing title		
PROPOSED 3-STOREY DUPLEX	FLOOR PLANS		
Client	Scale	AS NOTED	Drawing No.
TED STOCKE	Print Date	Jun. 15, 2021	
	Drawn by		_ ^ _
	Checked by	TS	\neg $m{H}$ $m{I}$
Units 3705 (LEFT SIDE) & 3707 (RIGHT SIDE) LOT 3&4 LONDON EAST, LONDON ROAD, DULUTH MN 55804 PIN: 010-3075-00030 & 40	REVISION:		



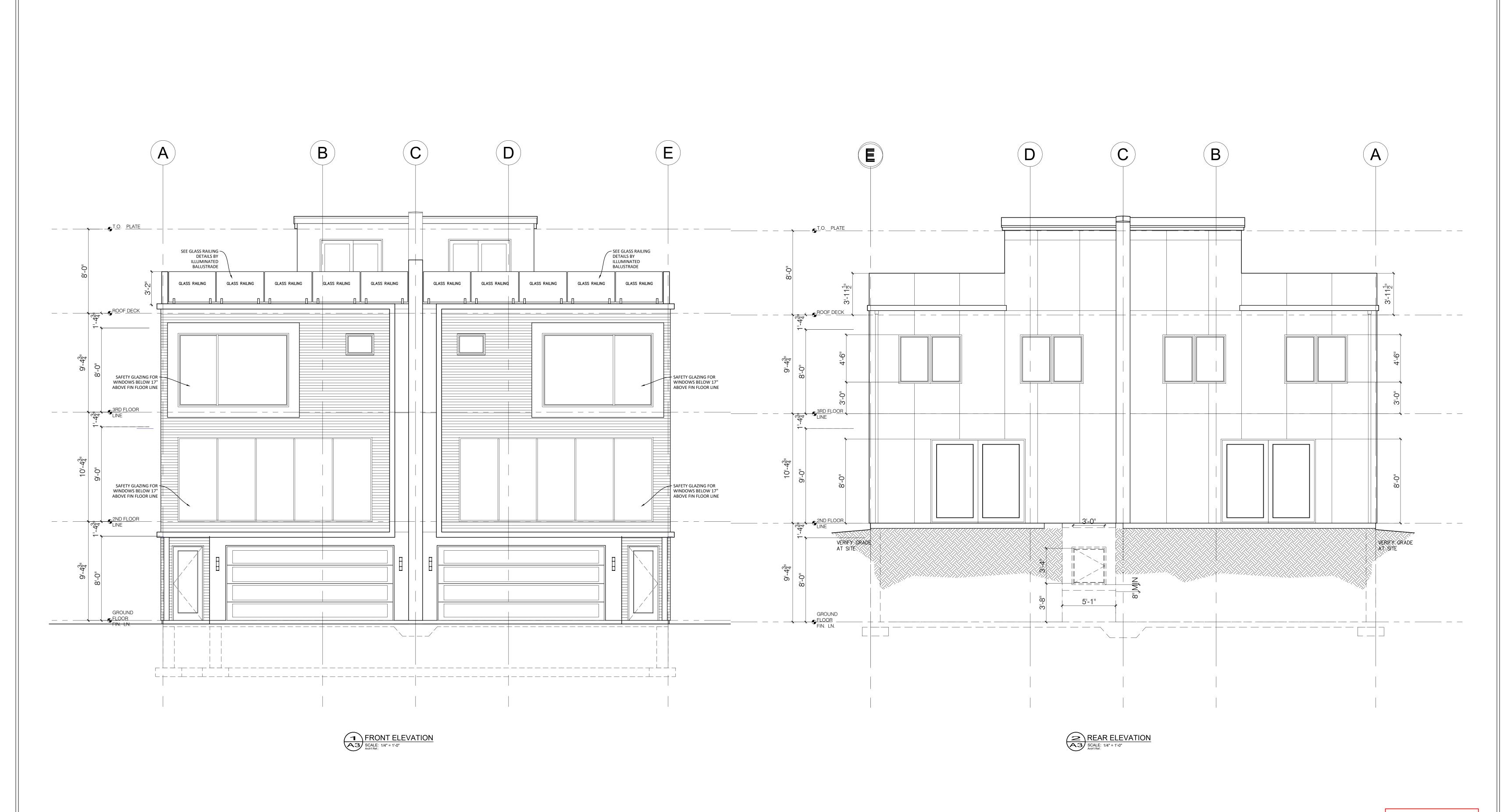
DIMENSIONS ARE TO OUTSIDE OF 2X6 WALL OR ICF FORM. ADJUST FOR WALL SHEATHING.

WINDOW RO'S TO BE PROVIDED BY WINDOW MANUF. WINDOWS SIZES LISTED ARE GENERAL SIZES. U FACTOR IS 0.3 CAULK AND SEAL ALL DOORS/WINDOWS AS PER CODE

¹__________

STOCKE	CI
CONSTRUCTION	

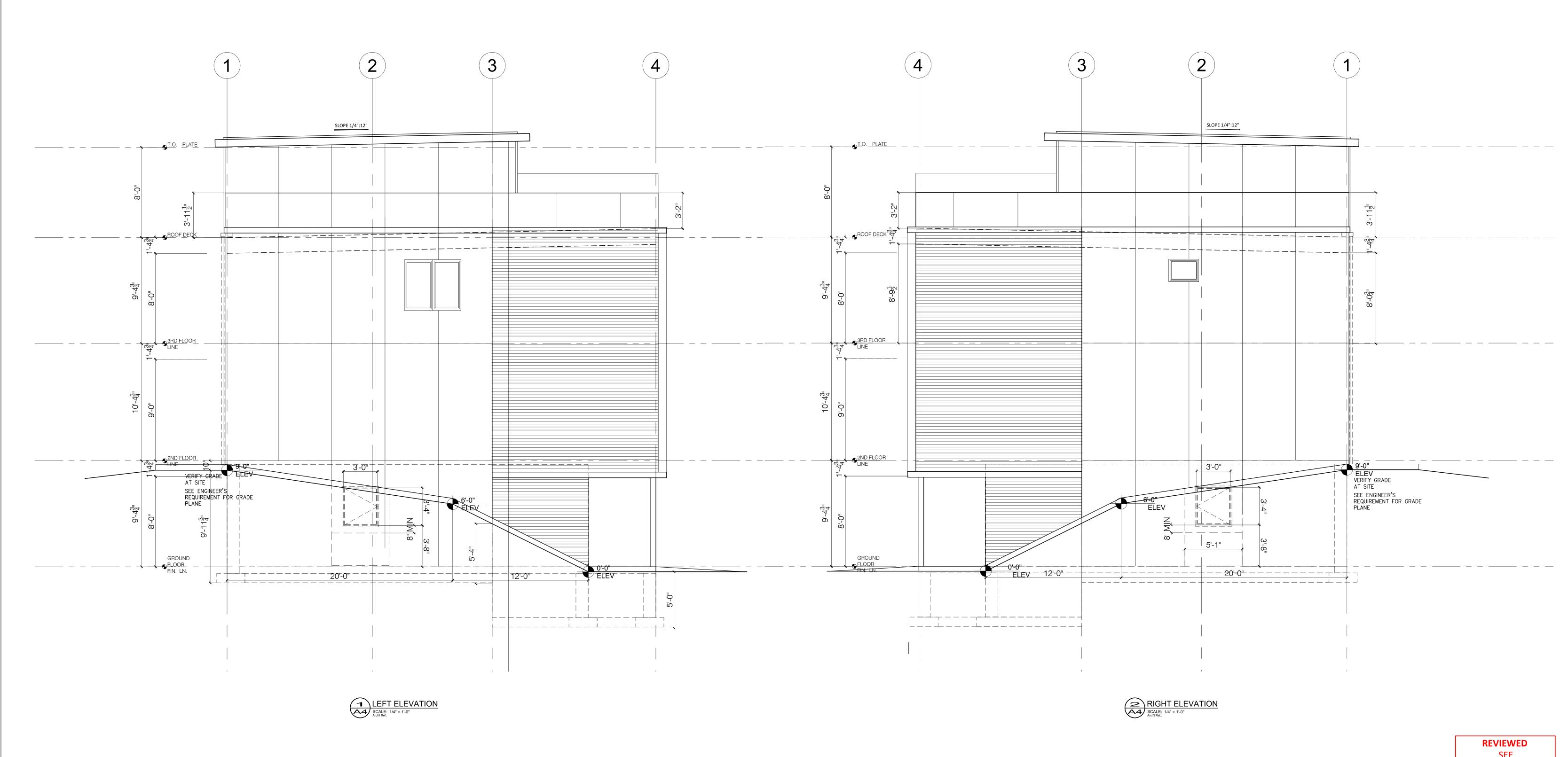
Project	Drawing title		
PROPOSED 3-STOREY DUPLEX		FLOOR PLANS	3
Client	Scale	AS NOTED	Drawing No.
TED STOCKE	Print Date	Jun. 15, 2021	Drawing res
	Drawn by		ΛΩ
	Checked by	TS	HZ
Units 3705 (LEFT SIDE) & 3707 (RIGHT SIDE) LOT 3&4 LONDON EAST, LONDON ROAD, DULUTH MN 55804 PIN: 010-3075-00030 & 40	REVISION:		



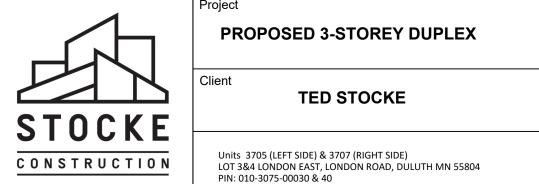
REVIEWED
SEE
PLAN REVIEW
COMMENT SHEET



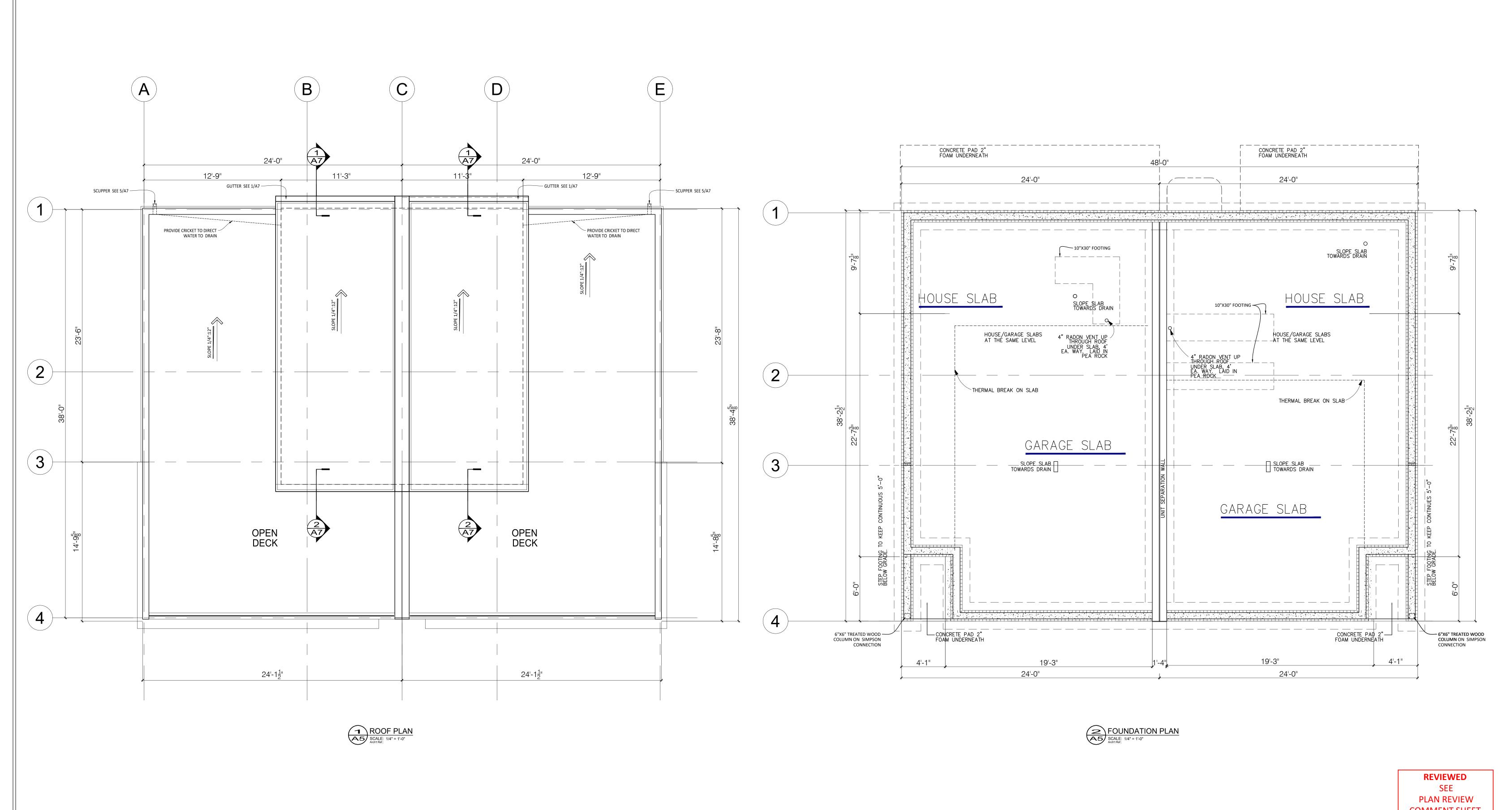
Project	Drawing title		
PROPOSED 3-STOREY DUPLEX		ELEVATIONS	
Client	Scale	AS NOTED	Drawing No.
TED STOCKE	Print Date	Jun. 15, 2021	Drawing rie.
	Drawn by		^
	Checked by	TS	A3
Units 3705 (LEFT SIDE) & 3707 (RIGHT SIDE) LOT 3&4 LONDON EAST, LONDON ROAD, DULUTH MN 55804 PIN: 010-3075-00030 & 40	REVISION:		




SEE PLAN REVIEW **COMMENT SHEET**

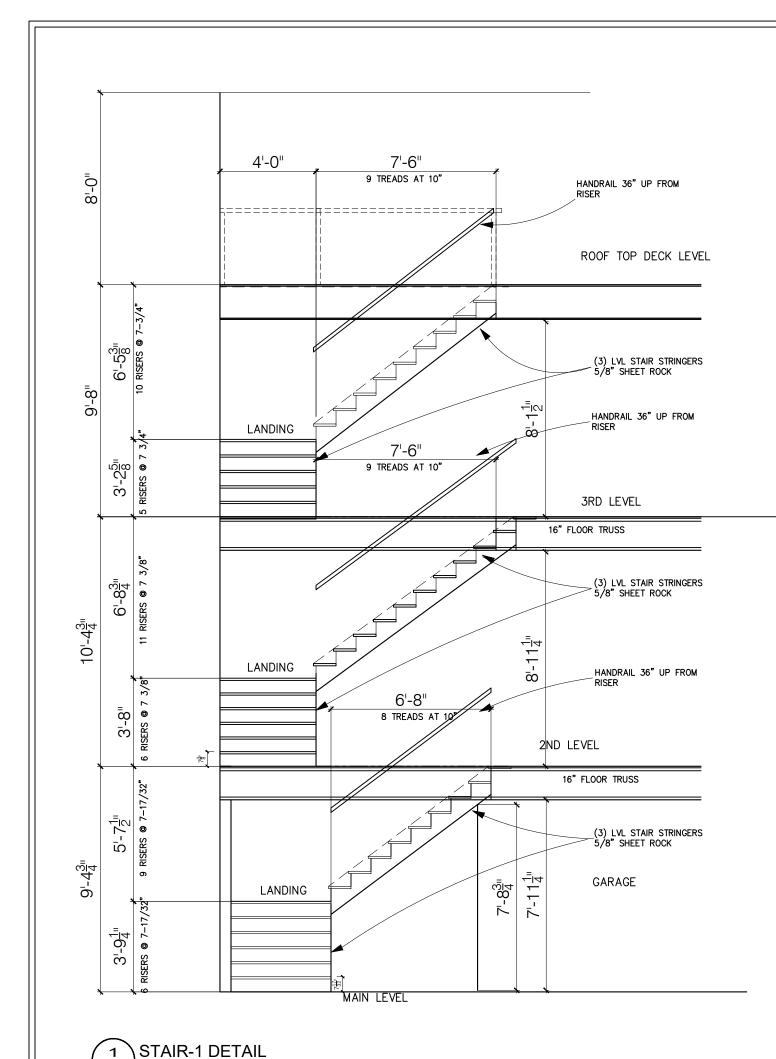


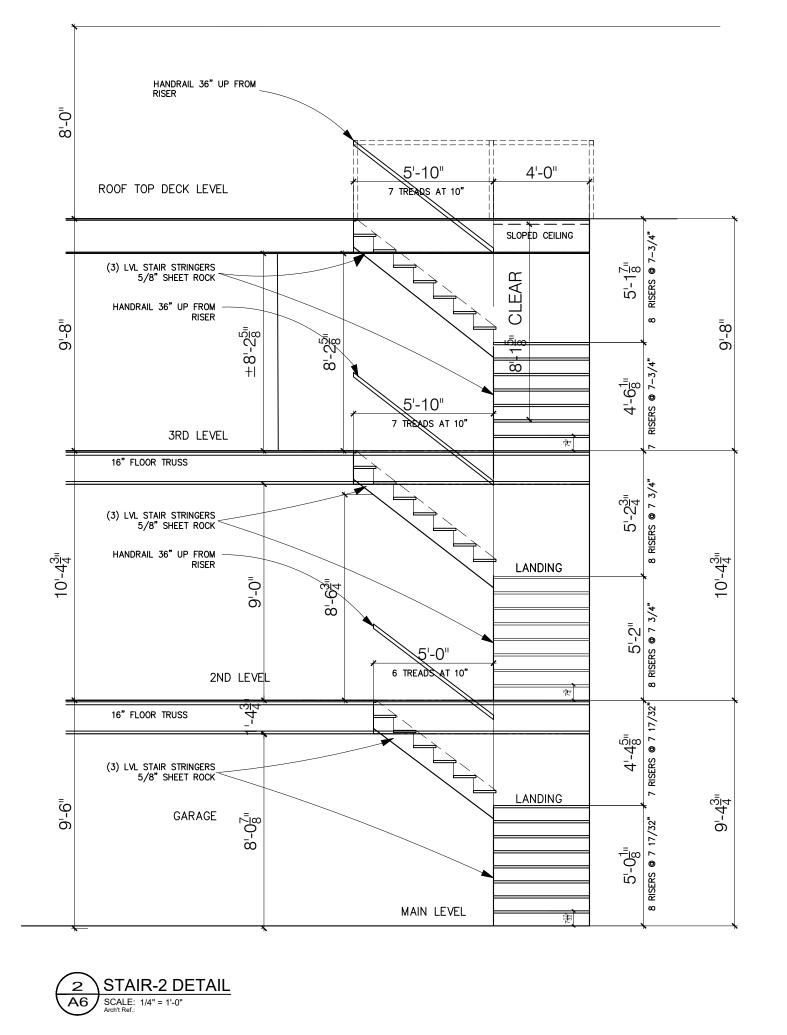
roject	Drawing title		
PROPOSED 3-STOREY DUPLEX		ELEVATIONS	
lient	Scale	AS NOTED	Drawing No.
TED STOCKE	Print Date	Jun. 15, 2021	
	Drawn by		^ ^
	Checked by	TS	A 4
Units 3705 (LEFT SIDE) & 3707 (RIGHT SIDE) LOT 3&4 LONDON EAST, LONDON ROAD, DULUTH MN 55804 PIN: 010-3075-00030 & 40	REVISION:		

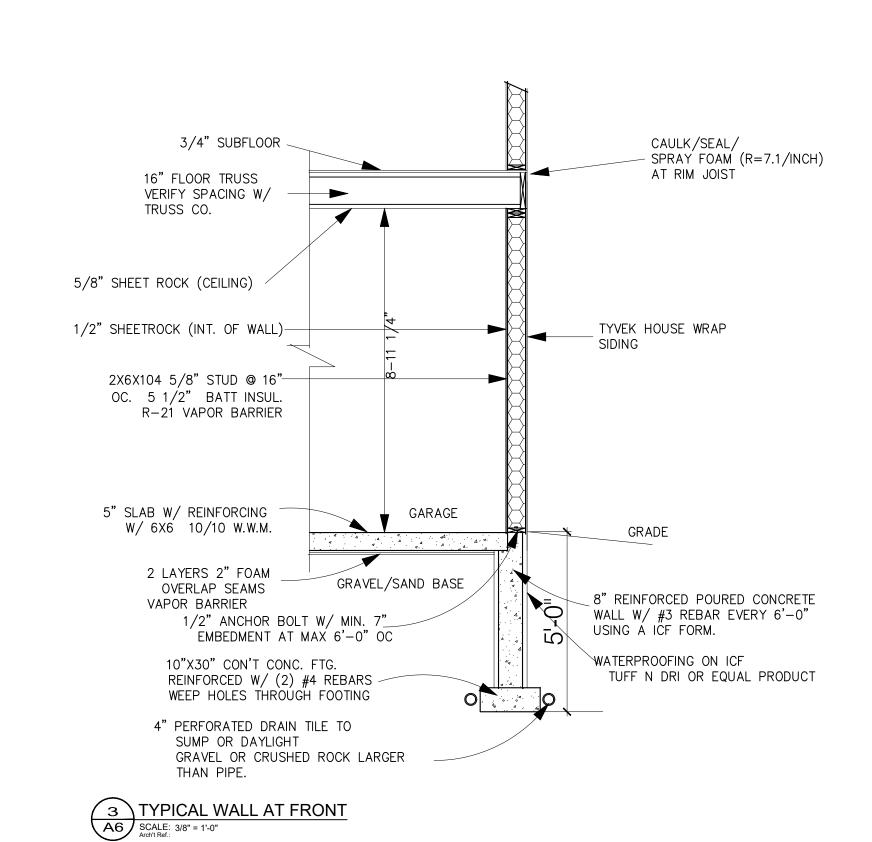


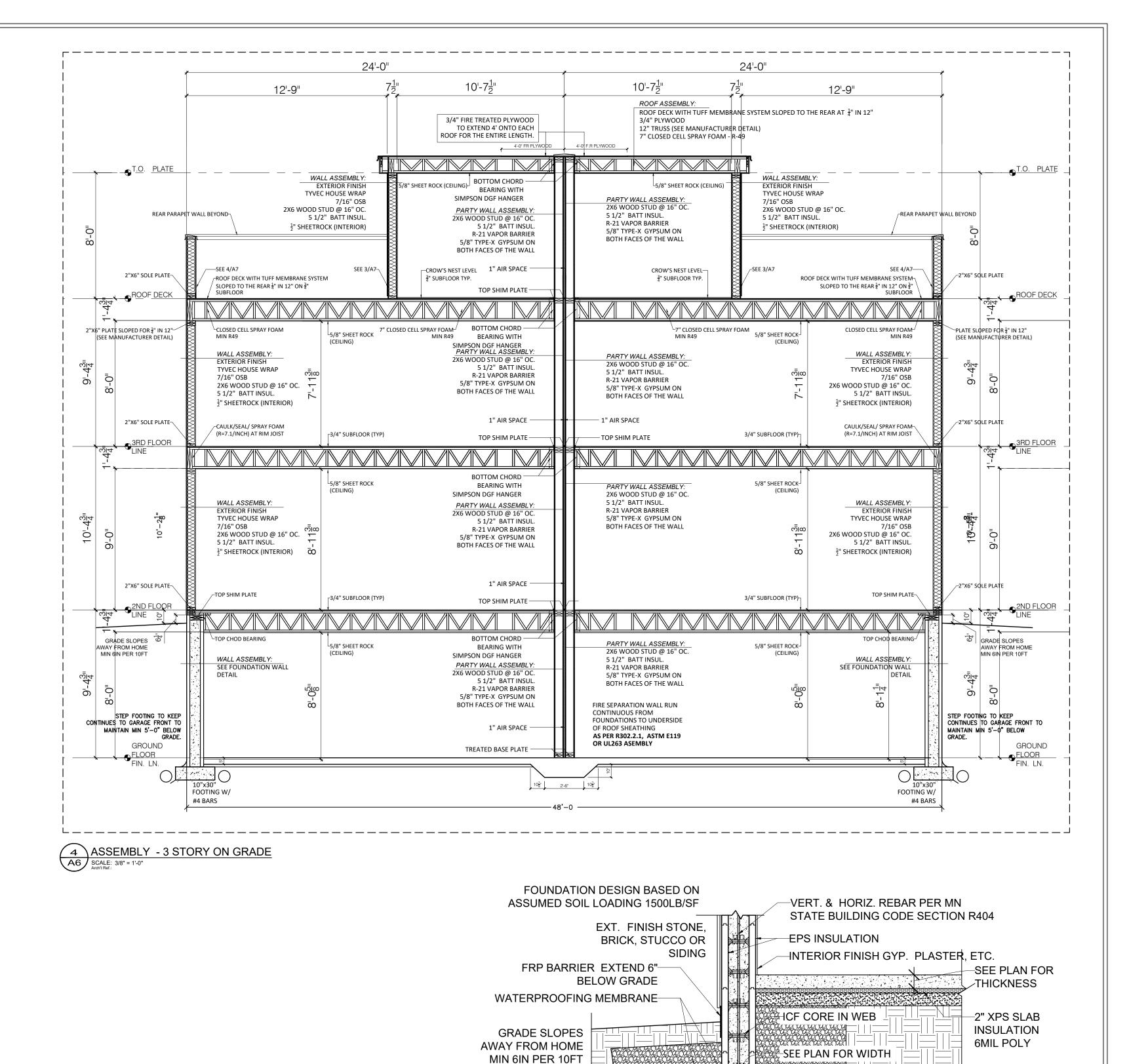
COMMENT SHEET











SAND BACKFILL-UP TO 1FT BELOW

GRADE

DRAIN TILE PIPE W/-

STOCKE

CONSTRUCTION

5 ICF FOUNDATION DETAIL
A6 SCALE: 1/2" = 1'-0"

FILTER SOCK

-DRAIN TILE PIPE W/ FILTER SOCK

Drawing title

Scale

Drawn by

REVISION:

Checked by TS

-10"X30" FOOTING

PROPOSED 3-STOREY DUPLEX

TED STOCKE

Units 3705 (LEFT SIDE) & 3707 (RIGHT SIDE) LOT 3&4 LONDON EAST, LONDON ROAD, DULUTH MN 55804 PIN: 010-3075-00030 & 40

SLOPED 1/4" PER FT TOWARD SUMP PIT

REVIEWED SEE

PLAN REVIEW COMMENT SHEET

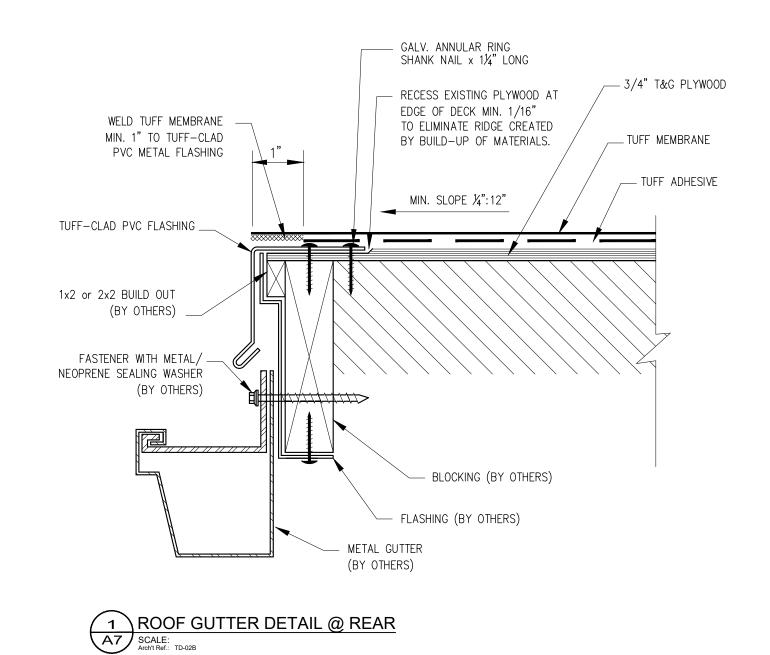
Drawing No.

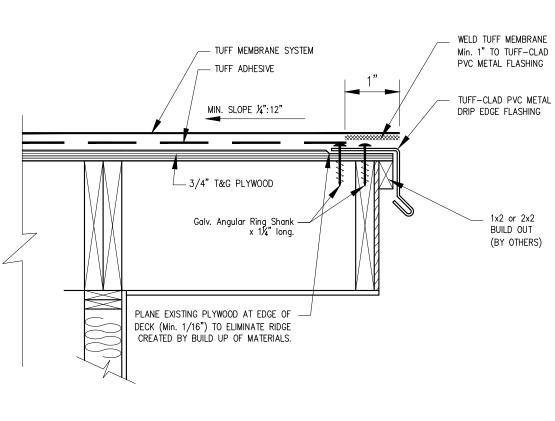
A6

DETAILS

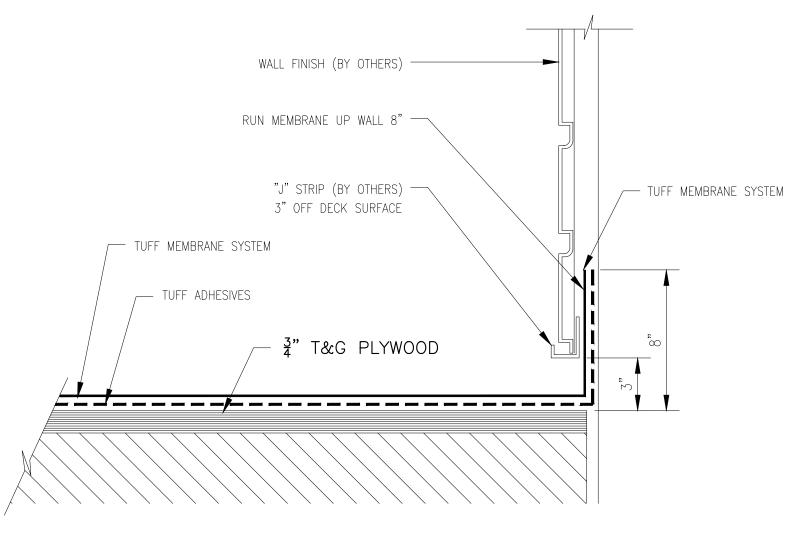
AS NOTED

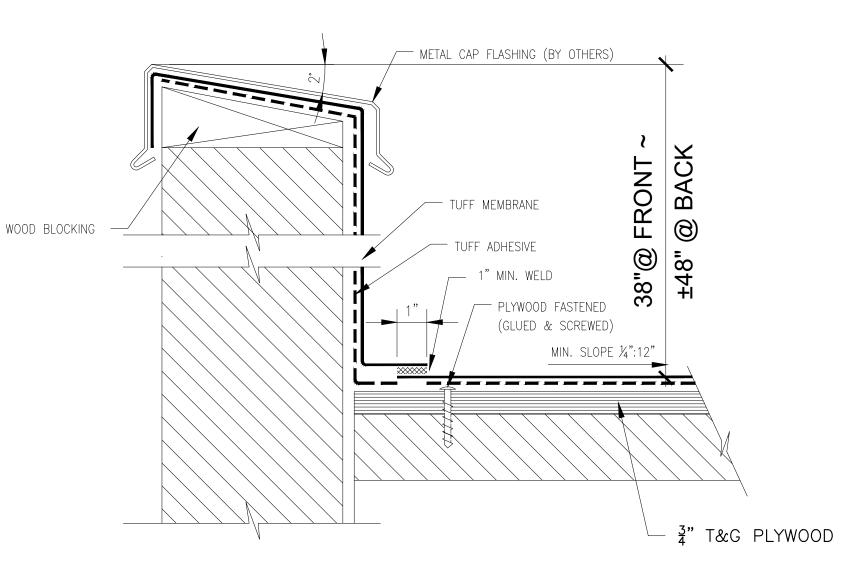
Print Date Jun. 15, 2021





ROOF FLASHING DETAIL @ FRONT
SCALE:
Arch't Ref.: TD-02A

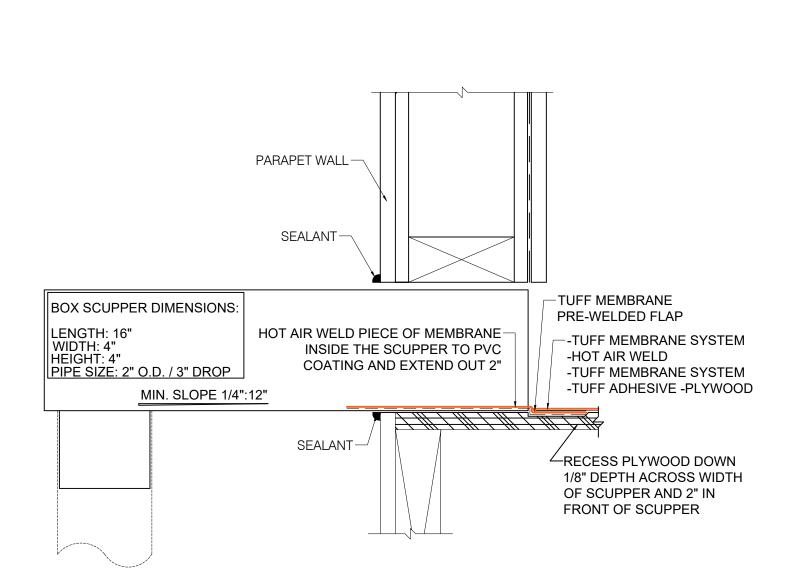




3 TYPICAL DECK TO WALL DETAIL
A7 SCALE:
Arch't Ref.: TD-01

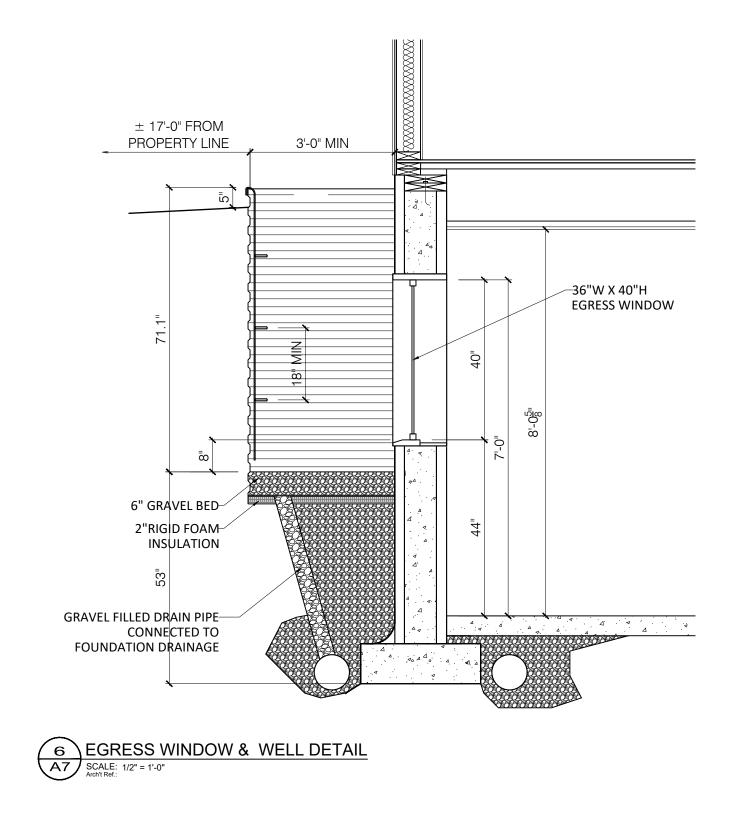
4 UPSTAND WALL WITH CAP FLASHING (TD-07)

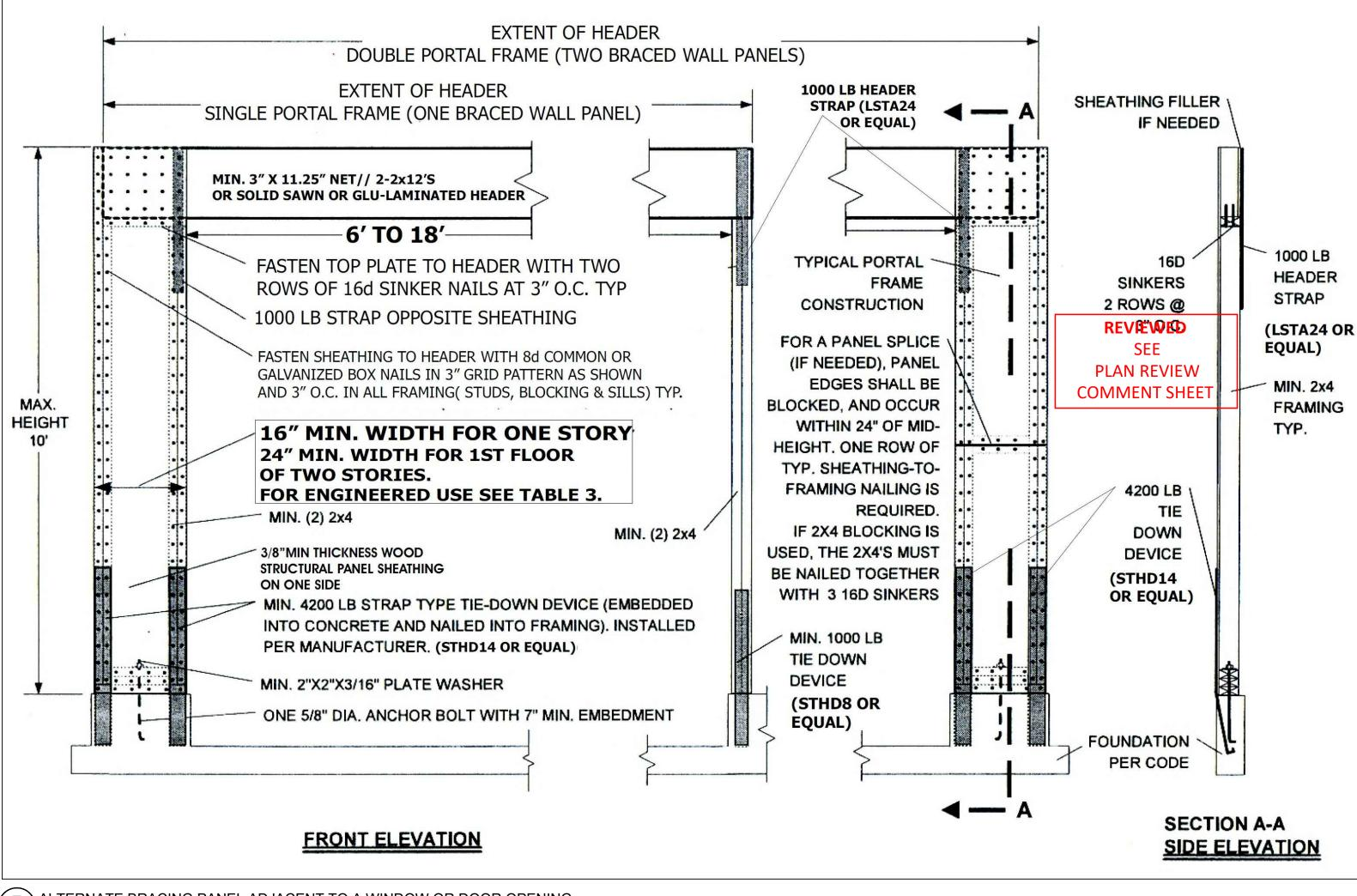
SCALE:
Archit Ref.: TD-07






- 1. INSTALLATION TO BE COMPLETED IN ACCORDANCE WITH MANUFACTURES SPECIFICATIONS.
- 2. DO NOT SCALE DRAWINGS.
- 3. MIN. SLOPE 1/4":12" AWAY FROM STRUCTURE.
- 4. PLYWOOD SUBSTRATES TO BE MIN. 5/8" T&G (3/4" RECOMMENDED) PLYWOOD JOINTS TO BE BLOCKED FROM BELOW.
- 5. AS A SUPPLIER OF MATERIALS ONLY, TUFF INDUSTRIES DOES NOT ASSUME RESPONSIBILITY FOR ERRORS
- IN DESIGN, ENGINEERING, QUANTITIES OR DIMENSIONS. THE ARCHITECT, CONTRACTORS OR OWNERS
- REPRESENTATIVE MUST VERIFY ALL DIMENSIONS, SIZES AND SUITABLITY OF DETAILS.
- 6. THIS DRAWING IS THE PROPERTY OF TUFF INDUSTRIES INC. AND MAY NOT BE REPRODUCED WITHOUT WRITTEN CONSENT.
- REPRESENTATIVE MUST VERIFY ALL DIMENSIONS, SIZES AND SUITABILITY OF DETAILS.
- 7. CONTRACTORS NOTE: FOR PRODUCT INFORMATION VISIT: www.tufdek.com / www.econodek.com / www.tuff-shield.com

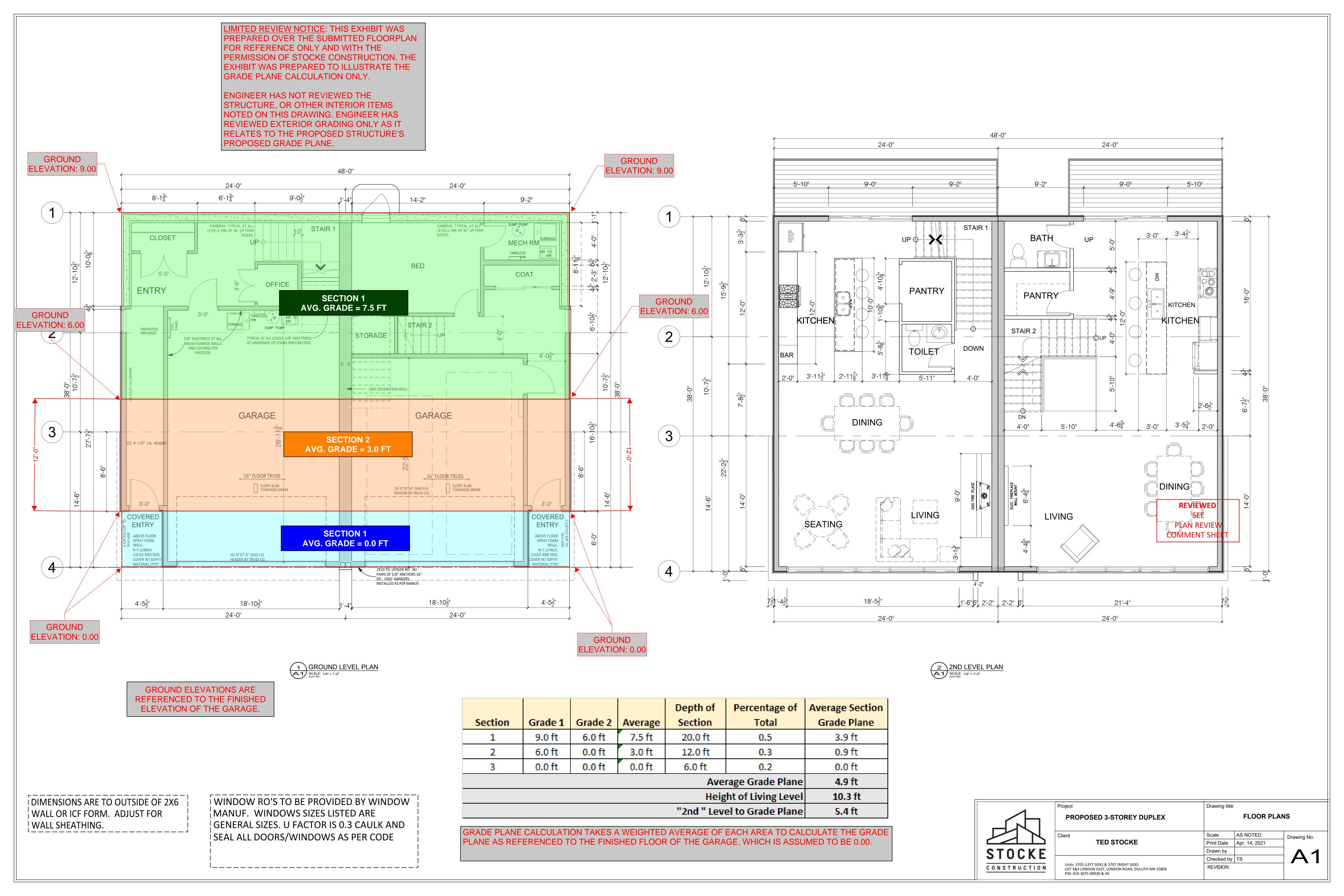


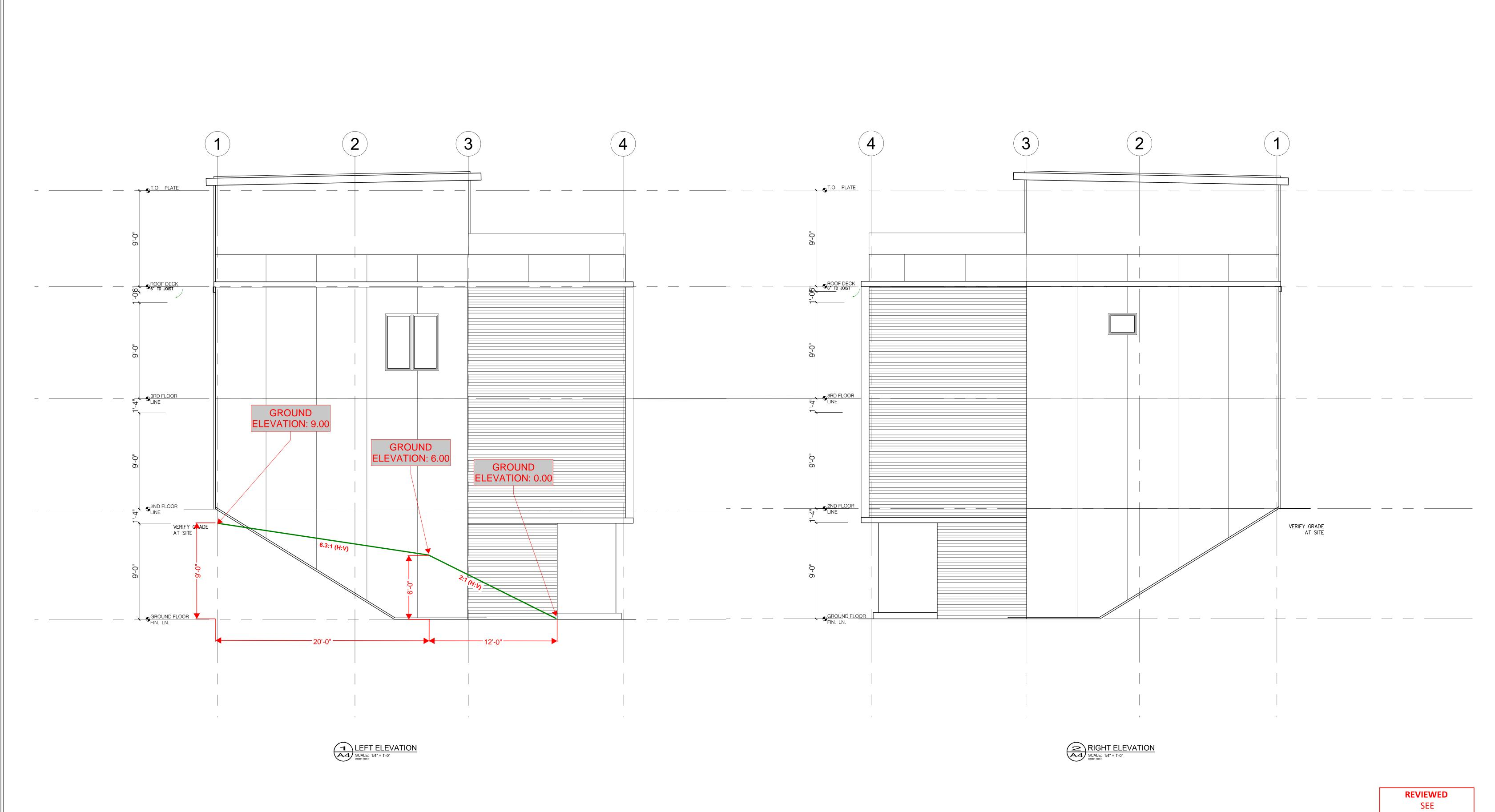


7 ALTERNATE BRACING PANEL ADJACENT TO A WINDOW OR DOOR OPENING
SCALE: 1/4" = 1'-0"
Acht Ref.:



Project	Drawing title			
PROPOSED 3-STOREY DUPLEX		DETAILS		
Client	Scale	AS NOTED	Drawing No.	
TED STOCKE	Print Date	Jun. 15, 2021		
	Drawn by		$^{\intercal}$ \wedge $^{\intercal}$	
	Checked by	TS		
Units 3705 (LEFT SIDE) & 3707 (RIGHT SIDE) LOT 3&4 LONDON EAST, LONDON ROAD, DULUTH MN 55804 PIN: 010-3075-00030 & 40	REVISION:			





SEE PLAN REVIEW **COMMENT SHEET**



Project	Drawing title		
PROPOSED 3-STOREY DUPLEX		ELEVATIONS	
Client	Scale	AS NOTED	Drawing No.
TED STOCKE	Print Date	Apr. 14, 2021	
	Drawn by		^ /
	Checked by	TS	M4
Units 3705 (LEFT SIDE) & 3707 (RIGHT SIDE) LOT 3&4 LONDON EAST, LONDON ROAD, DULUTH MN 55804 PIN: 010-3075-00030 & 40	REVISION:		